

GF3045PS

Technical Data Data Sheet N2455, Rev.B

RoHS

GF3045PS SCHOTTKY RECTIFIER

٠

•

•

٠

Features

Schotty Barrier hight diode Low thermal resistance

High forward current capability

High forward surge capability

Excellent anti-humidity

Low profile package

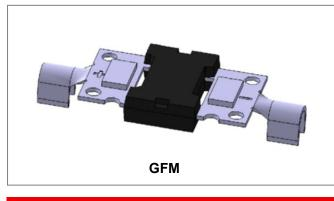
Terminals: Tin plated

upon request

Lower forward voltage drop, low power loss Isolate Package design, ideal for heat dispersion

All SMC parts are traceable to the wafer lot

Additional electrical and life testing can be performed



Mechanical Data

- Case: GFM
- Terminals: Copper
- High temperature soldering guaranteed
- Heated-tool welding 260 ℃,10seconds
- Marking Code: GF3045PS

Maximum Ratings(limiting values, at 25 °C unless otherwise specified)

Characteristics	Symbol	Condition	Max.	Units
Peak Repetitive Reverse Voltage Working Peak Reverse Voltage DC Blocking Voltage	Vrrm V _{rwm} Vr	-	45	V
Average Rectified Forward Current	I _{F (AV)}	T _c = 123°C, In DC	30	А
Peak One Cycle Non-Repetitive Surge Current	I _{FSM}	8.3 ms, half Sine pulse	350	А

Electrical Characteristics:

Characteristics	Symbol	Condition	Тур.	Max.	Units
Forward Voltage Drop*	V _{F1}	@ 30A, Pulse, T _J = 25 °C	0.50	0.60	V
Reverse Current*	I_{R1} @V _R = rated V _R , T _J = 25 °C		0.1	0.5	mA
	I _{R2}	$@V_R = rated V_{R,} T_J = 125 \circ C$	57	100	mA
Junction Capacitance	Ст	@V _R = 5V, T _C = 25 °C f _{SIG} = 1MHz	2270	-	pF

* Pulse width < 300 μs, duty cycle < 2%

http://www.smc-diodes.com - sales@ smc-diodes.com •



Data Sheet N2455, Rev.B

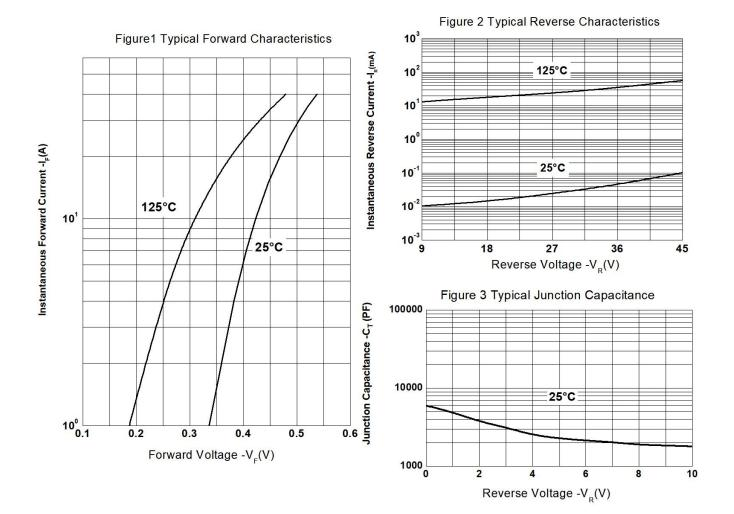
GF3045PS

RoHS

Thermal-Mechanical Specifications:

Characteristics	Symbol	Condition	Specification	Units
Junction Temperature	TJ	IN DC Forward Mode, without reverse bias, t \leq 1 h	-55 to +200	°C
Storage Temperature	T _{stg}	-	-55 to +150	°C
Typical Thermal Resistance Junction to Case	$R_{ ext{ heta}JC}$	-	1.5	°C/W

Ratings and Characteristics Curves





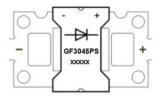
GF3045PS

RoHS

Ordering Information

Device	Package	Shipping
GF3045PS	GFM	30pcs / Tube

Marking Diagram



Where XXXXX is YYWWL

GF3045PS

YΥ

WW

L

- = Marking Code
- = Year = Week
- = Lot Number
- = Lot Numbe

Order P/N	Terminals	Additional		
GF3045PS-S1	Tin Plated	None		Solder Paste
GF3045PS-S2	Tin Plated	Solder Paste ⊏	2236	
GF3045PS-S3	Tin Plated	Solder Block		
GF3045PS-N1	Nickel Plated	None		
GF3045PS-N2	Nickel Plated	Solder Paste		Solder Block
GF3045PS-N3	Nickel Plated	Solder Block		

• China - Germany - Korea - Singapore - United States •

• http://www.smc-diodes.com - sales@ smc-diodes.com •

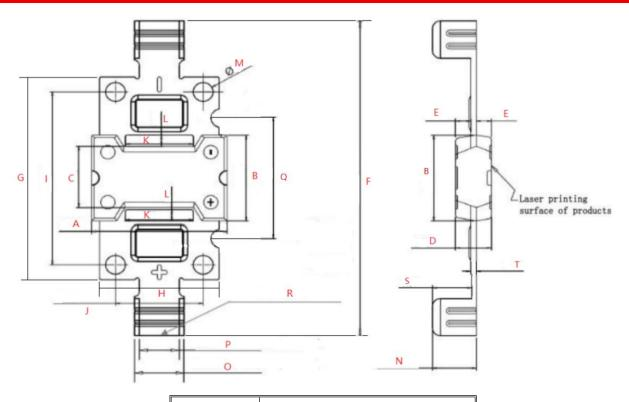


GF3045PS

Technical Data Data Sheet N2455, Rev.B



Mechanical Dimensions GFM (Millimeters)



Symbol	Dimensions in millimeters			
	Min.	Typical	Max	
A	16.90	17.00	17.10	
В	11.38	11.48	11.58	
С	8.15	8.20	8.25	
D	4.40	4.50	4.60	
E	1.85	1.90	1.95	
F	41.90	42.00	42.10	
G	26.90	27.00	27.10	
Н	14.90	15.00	15.60	
I	22.90	23.00	23.10	
J	10.90	11.00	11.10	
K	-	8.50	-	
L	-	1.50	-	
M	-	Ø 2.50	2.55	
N	5.35	5.50	5.65	
0	6.20	6.30	6.40	
Р	4.90	5.00	5.10	
Q	15.95	16.00	16.05	
R	2.80	2.90	3.00	
S	4.75	4.80	4.85	
Т	0.67	0.70	0.73	

Dimension H includes Burrs/cutting residuals.

- China Germany Korea Singapore United States
 http://www.smc-diodes.com sales@ smc-diodes.com



Technical Data Data Sheet N2455, Rev.B

GF3045PS

RoHS

DISCLAIMER:

1- The information given herein, including the specifications and dimensions, is subject to change without prior notice to improve product characteristics. Before ordering, purchasers are advised to contact the SMC Diode Solutions sales department for the latest version of the datasheet(s).

2- In cases where extremely high reliability is required (such as use in nuclear power control, aerospace and aviation, traffic equipment, medical equipment, and safety equipment), safety should be ensured by using semiconductor devices that feature assured safety or by means of users' fail-safe precautions or other arrangement.

3- In no event shall SMC Diode Solutions be liable for any damages that may result from an accident or any other cause during operation of the user's units according to the datasheet(s). SMC Diode Solution assumes no responsibility for any intellectual property claims or any other problems that may result from applications of information, products or circuits described in the datasheets.

4- In no event shall SMC Diode Solutions be liable for any failure in a semiconductor device or any secondary damage resulting from use at a value exceeding the absolute maximum rating.

5- No license is granted by the datasheet(s) under any patents or other rights of any third party or SMC Diode Solutions.

6- The datasheet(s) may not be reproduced or duplicated, in any form, in whole or part, without the expressed written permission of SMC Diode Solutions.

7- The products (technologies) described in the datasheet(s) are not to be provided to any party whose purpose in their application will hinder maintenance of international peace and safety nor are they to be applied to that purpose by their direct purchasers or any third party. When exporting these products (technologies), the necessary procedures are to be taken in accordance with related laws and regulations.

• China - Germany - Korea - Singapore - United States •

http://www.smc-diodes.com - sales@ smc-diodes.com -